Oahu's Premier Restaurant Menu Guide

### SPOTLIGHTING OAHU'S CULINARY SCENE

Filled with menus grouped by neighborhoods, *OAHU MENU GUIDE* magazine will be the one-stop source for diners to decide "where to eat."

Featuring 2-page menu spreads and a QR code that points to your website, online menu, etc.

### CIRCULATION

40,000 copies printed quarterly

### DISTRIBUTION

• Honolulu International Airport

- Hotel Concierges
- Waikiki

Additional locations across Oahu.



226 Lewers St #L148, Honolulu, HI 968 808.923.9273 yardhouse.com



## **PUBLICATION & CLOSING DATES:**

hoto | DECEMBER 2023 - JANUARY 2024

Spring: March, April, May 2024

**Jenus from O'ahu's favorite restaurants** – al fare to fine dining and everything else in between!

SPACE: January 5, 2024 CAMERA-READY: January 12, 2024

Summer: June, July, August 2024 SPACE: April 5, 2024 CAMERA-READY: April 12, 2024

**Fall: September, October, November 2024** SPACE: July 5, 2024 CAMERA-READY: July 12, 2024

Winter: December 2024, January, February 2025 SPACE: October 7, 2024 CAMERA-READY: October 14, 2024

Tentative and subject to change.

Oahu's Premier Restaurant Menu Guide



**PRODUCTION SPECS - ADS** 

SAFETY: All live matter must be at least

### **ADVERTISING RATES**

QUARTERLY

2-Page Spread	4x	\$1,200 per issue
2-Page Spread	Зx	\$1,350 per issue
2-Page Spread	2x	\$1,500 per issue
2-Page Spread	1x	\$1,750 per issue

#### **PREMIUM POSITIONS**

Minimum 4x commitment.

Inside Front Cover & Page 1	\$2,500 per issue
Back Cover	\$1,750 per issue
Pages 2 & 3	\$1,800 per issue
Pages 4 & 5	\$1,800 per issue
Pages 6 & 7	\$1,800 per issue
Pages 8 & 9	\$1,800 per issue
Pages 10 & 11	\$1,800 per issue
Pages 12 & 13	\$1,800 per issue
Pages 14 & 15	\$1,800 per issue
Pages 16 & 17	\$1,800 per issue
Pages 18 & 19	\$1,800 per issue
First Spread in the	
Neighborhood	\$1,400 per issue
Opposite Welcome	\$1,000 per issue
Right Hand Page	
Opposite Neighborhood	\$1,000 per issue

Positions other than premium positions listed above are not guaranteed. A premium rate is required for guaranteed positions.

#### **ADDITIONAL CHARGES**

Contact your Account Executive for additional design/ production rates if these services are required.

#### FILE DELIVERY

FTP Site: http://ftp7.staradvertiser.com Login: sales Password: leg42branch Click "Upload" and drag file into dialog box. Notify your Account Executive via email.

# BINDING: Perfect bound, 8" side Ads not built to exact size will be returned to advertiser for resubmission or adjusted and charged accordingly.

0.25" from trim on all sides.

**CAMERA-READY:** 

**TRIM SIZE:** 5.25" X 8"

Trim Size:	5.25"w x 8"h	
Full Page with bleed:	5.5"w x 8.25"h	
Build to trim size (5.25"w x 8"h)		
and extend the bleed .125" beyond trim on all sides.		
Full Page no bleed:	4.75"w x 7.5"h	
2-Page Spread trim size:	10.5"w x 8"h	
2-Page Spread with bleed:	10.75"w x 8.25"h	
Build to trim size (10.5"w x 8"h) and extend the bleed .125" beyond trim on all sides.		

### **PRODUCTION SPECS - MENU**

2-PAGE MENU LIVE AREA: 9.6"w x 7"h

**1-PAGE MENU LIVE AREA:**  $4"w \times 7"h$ Bleed is not an option on the menu pages. Menus not built to exact size will be returned to advertiser for resubmission or adjusted and charged accordingly.

#### **DIGITAL FILE REQUIREMENTS**

All ad submissions must be PDF/X-1a files

- The PDF/X-1a files must have:
- All fonts embedded.
- CMYK or Grayscale color space. No RGB, LAB or
- embedded color profiles (such as ICC profiles).
- All PMS or Pantone colors must be converted to CMYK.
- Resolution: 300 dpi
- Maximum ink density: 300 total.

Failure to submit a SWOP or laser proof may jeopardize the final content within your ad. We will not be responsible for improperly prepared files. It is the responsibility of the advertiser to notify us of any ad changes or intent to provide a new camera-ready ad prior to the camera-ready deadline.

QR CODES WILL NOT BE ADDED TO CAMERA-READY MENUS OR ADS.



ADVERTISING - 2-PAGE SPREAD Inside front cover and page 1 Pages 2&3, 4&5, 6&7, 8&9, 10&11, 12&13



#### ADVERTISING - OPPOSITE WELCOME 1 Available







#### ADVERTISING - RIGHT HAND PAGE OPPOSITE NEIGHBORHOOD

6 Available



**MENU SPREAD** 



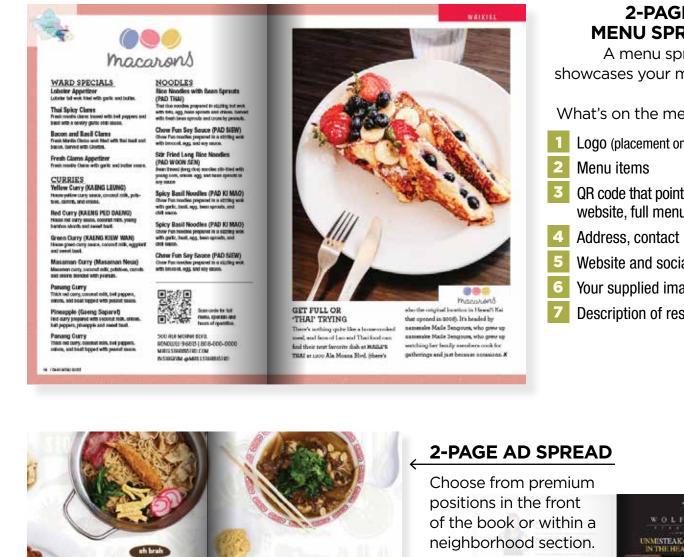
ADVERTISING - FIRST 2-PAGE SPREAD INSIDE NEIGHBORHOOD SECTION

### **RESTAURANT NEIGHBORHOODS**



### **ADVERTISING OPPORTUNITIES**

Choose from a 2-PAGE MENU SPREAD, 2-PAGE AD SPREAD OR FULL-PAGE AD





Bring your appetite home to Zippy's. 20+ LOCATIONS ON OAHU

zippy's.com

& Morel

### **FULL-PAGE AD**

Positions available opposite the welcome, TOC and first right hand page opposite neighborhood intro.



### 2-PAGE **MENU SPREAD**

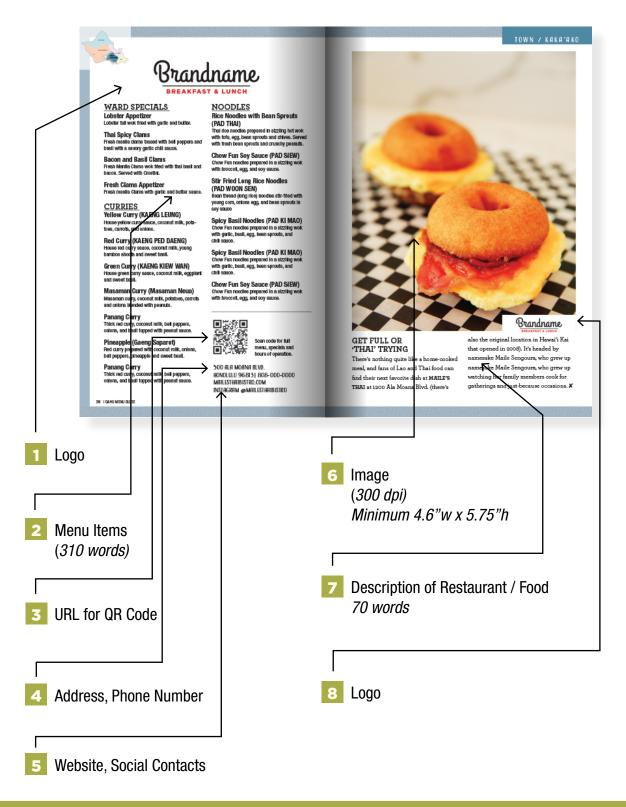
A menu spread showcases your menu items.

What's on the menu spread:

- Logo (placement on both pages.)
- QR code that points to restaurant website, full menu, specials, etc.
- Address, contact information
- Website and social contacts
- Your supplied image
- Description of restaurant / food

### MENU ASSET MATERIAL FORM

Required assets for the 2-page spread menu pages.



### **MENU LAYOUT OPTIONS**

Refer to MENU ASSET MATERIAL FORM for required assets.



### **OPTION A**


All assets (1-8) provided. Menu layout produced by Oahu Menu Guide.





### **OPTION B**

Assets (6, 7, 8) provided for (right) page 2. Camera-ready menu submitted for (left) page 1.



### **OPTION C**

Camera-ready menu submitted for (left) page 1 and (right) page 2.



### **OPTION D**

Camera-ready menu submitted for (right) page 2. Assets (6, 7, 8) provided for (left) page 1.



To advertise in OAHU MENU GUIDE: Dylan Ball | dball@staradvertiser.com | 808-529-4713